

Portfolio Managers' Views

25 April 2023FUND MANAGEMENT DEPARTMENT

1.0 MALAYSIA & REGIONAL

The Week in Review (17-21 April 2023) & Our Managers' Views

- **Better demand to drive MFlour's Earnings:** MFlour is expected to increase its slaughtering capacity from 280k to 340k birds/day. This signals that demand is growing, especially from Tyson, MFlour's strategic partner and one of the largest food producers globally. The recent decline in poultry feed prices is also supportive of better margins. We remain positive on the company as earnings are likely to improve arising from its strategic partnership and improving demand.
- **5G dual wholesale network discussions to cause share price overhang:** It is rumoured that a second 5G network will roll out in 2024. Currently, Malaysia's 5G operates under a single network but concerns on pricing and transparency had delayed its execution. Although this is still under discussions, having two 5G networks is positive for telcos as it will help facilitate competitive pricing. Meanwhile, we expect an overhang on telcos' share prices due to uncertainties.
- Glove sector bottoming out: We attended a call with Sri Trang, the world's 5th largest glove producer based in Thailand. Its CFO highlighted that they believe sales volumes had bottomed while selling prices have stabilised but not bottomed yet. They also view that US inventories are bottoming as gloves supplied in 2020 are reaching their expiry dates. Although a recovery will be gradual, this news supports our view that the industry had likely passed its worst.
- **Supermax Saga a lesson on governance:** Cecile Thai who is a director of Supermax and also the oldest daughter to its current chairman and founder, Stanley Thai, had resigned from the board, citing "bullying" and misalignment of fiduciary duties in relation to a purchase of a c.\$47mil aircraft as key concerns. We do not hold Supermax shares, but this highlights the importance of good corporate governance when investing. Supermax's share price fell -10% following the news.
- Easing regulatory crackdown to benefit Alibaba: China regulators are expected to reduce fines charged on Ant Group (Alibaba's finance arm) from \$1bil to \$728mil. The fine reduction reinforces our view that China's government aims to end its crackdown on big tech and pave the way for Ant Group's listing. An easing crackdown, unlocking value from spin-offs and recovering China consumer spending are reasons why we are positive on the company. We remain invested in the stock.
- **Valuations:** KLCI valuations are trading at very attractive levels. For instance, its 2023 price-earnings ratio ("PER") of 13.0x is well below the bottom of its 12-year range of approximately 15x PER. Similarly, its dividend yields are trading at 4.5%, above its 10-year high of 4.3% seen in 1Q of 2021. Price-to-book ratios are also attractive at 1.3x, which are levels last seen only during the market bottom for Covid in Mar-20. Hence, we are optimistic for the prospects of the Malaysian markets moving forward.

1.1 THOUGHT OF THE WEEK

China: Reopening Story Gaining Momentum

China Consumption Data Is Improving

China's 1Q23 GDP came in above expectations, growing +4.5% YoY compared to consensus expectations of a +4.0% YoY growth.

There were various highlights from the data release but we would like to direct focus towards what we think were the key contributors of the stronger-than-expected GDP numbers (Please refer to the table on the right).

The strong GDP report reinforces our view that **consumption has been rising** post-reopening and we have invested our funds to benefit from this rise in post-pandemic consumption (Please see below).

YoY	Jun-22	Jul-22	Aug-22	Sep-22	Oct-22	Nov-22	Dec-22	Jan-23	Feb-23	Mar-23
Retail sales	3.9%	3.2%	5.1%	3.0%	0.5%	-5.6%	-0.1%	2.9%	2.9%	9.1%
Clothes & Textile	1.2%	0.8%	5.1%	-0.5%	-7.5%	-15.6%	-12.5%	5.4%	5.4%	17.7%
Auto	13.9%	9.7%	15.9%	14.2%	3.9%	-4.2%	4.6%	-9.4%	-9.4%	11.5%
Telecommunication	6.6%	4.9%	-4.6%	5.8%	-8.9%	-17.6%	-4.5%	-8.2%	-8.2%	1.8%
Online retail sales	8.2%	10.1%	12.8%	14.5%	22.1%	3.9%	15.6%	6.7%	6.7%	16.5%

Source: National Bureau of Statistics China, Astute FM

What We Invest In

Online Retail: Alibaba is the leading e-commerce platform in China which will benefit from the return of consumption after being weighed down by COVID restrictions previously. We also think its cheap valuations will rerate as the government eases its regulatory crackdown on China's big tech

Automotive: BOE Varitronix is the leading provider of automotive display modules for most auto manufacturers operating in China. We think that it will benefit from higher automotive sales and the increasing number of panels per car, particularly in electric vehicles.

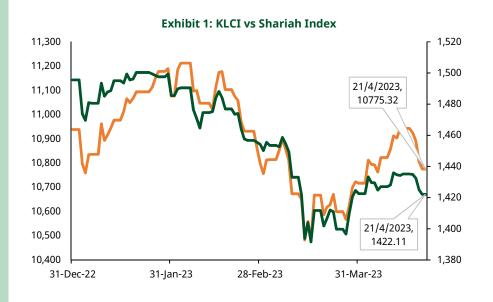
Telecommunications: China Mobile is the largest telecommunications company in China. Although higher telco consumption will benefit its earnings, we are invested in the company mainly for its attractive dividend yields and potential rerating as China reforms its state-owned enterprises.

Retail sales: PAX Global is one of the leading manufacturers of Point-of-Sale (POS) Terminals. As consumption of goods increase, we expect the demand for POS terminals to increase as well. It also trades at very attractive valuations and offers a high dividend yield.

Clothes & Textiles: JNBY Designs is the leading designer brand in China. It has 1,956 physical stores, 65% of which are located in Tier 1 & 2 cities in China. We expect revenge spending will drive JNBY's earnings higher and remain invested as it also offers attractive dividend yields at a cheap

2.0 MALAYSIA MARKET REVIEW

Bursa Utilities Index rose 2.0% WTD led by YTL Power



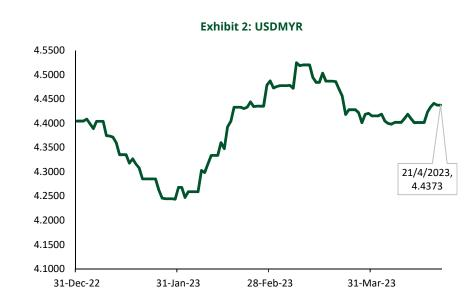


Exhibit 3: Sector Performances Week-to-Date (%)

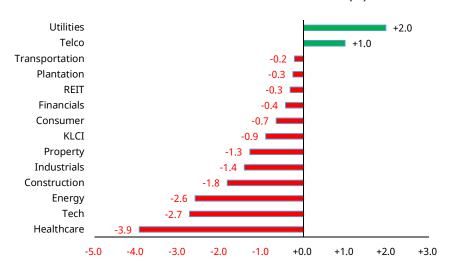
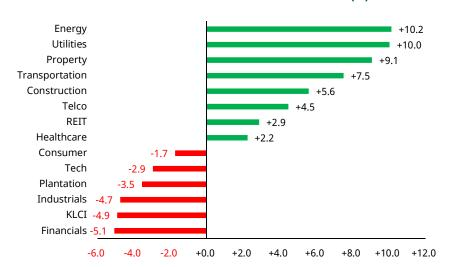


Exhibit 4: Sector Performances Year-to-Date (%)



2.1 MALAYSIA VALUATIONS

Valuations remain at Historical Bottoms - BUY Territory

Exhibit 5: MY's Premium/Discount (%) to ASEAN & Asia (on Current PER, %)



Exhibit 7: KLCI's Price-to-Book Ratio (PBR, x)

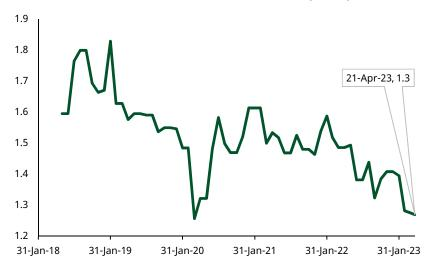


Exhibit 6: KLCI's Price-Earnings Ratio (PER, x)

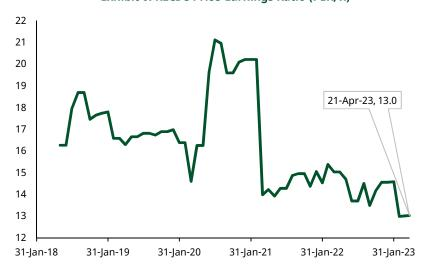


Exhibit 8: KLCI's Dividend Yield (DY, %)



Source: Bloomberg, based on consensus estimates

3.0 REGIONAL MARKETS REVIEW

Regional markets weighed by expectation of Fed rate hikes

Exhibit 1: Country Performances Week-to-Date (%)

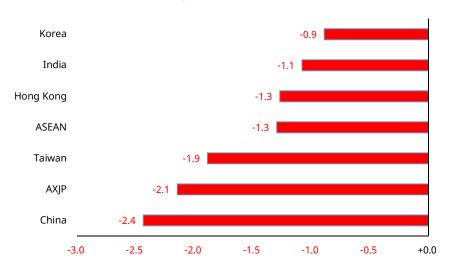


Exhibit 2: Country Performances Year-to-Date (%)

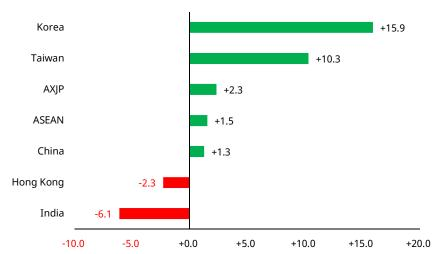


Exhibit 3: Sector Performances Week-to-Date (%)

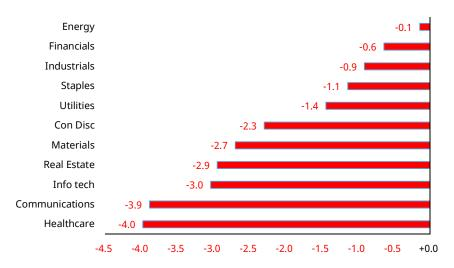
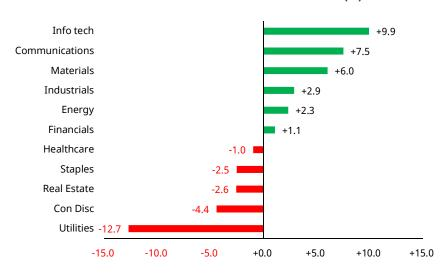
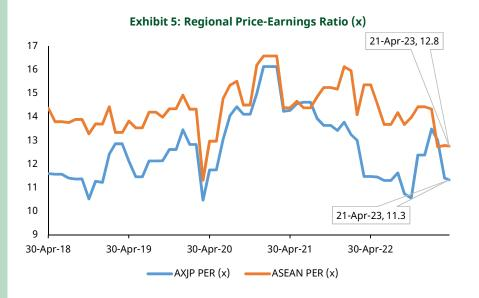


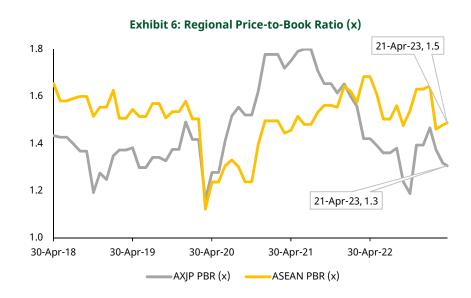
Exhibit 4: Sector Performance Year-to-Date (%)

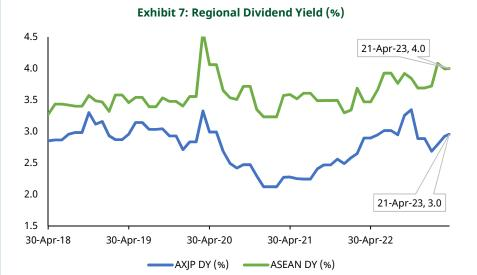


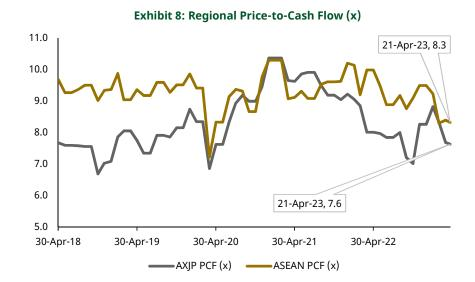
3.1 REGIONAL VALUATIONS

We see the market's retracement as an opportunity to buy









4.0 FOREIGN FUND FLOWS

Foreign funds net buy Indonesia, India and South Korea since end of Mar-23

Exhibit 9: Selected ASEAN Equity Markets (Net USD mil)

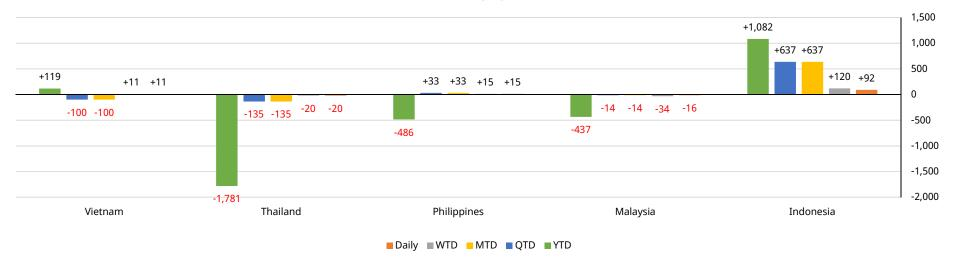
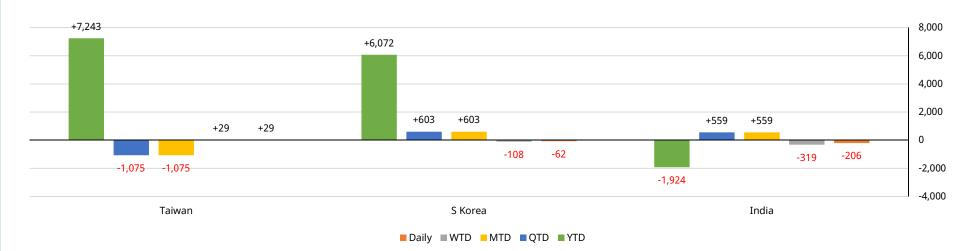


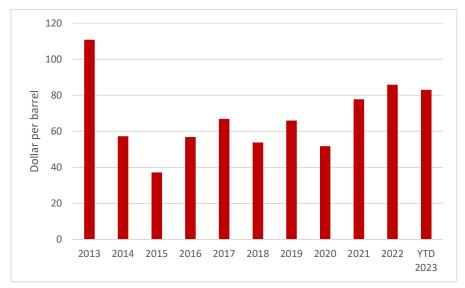
Exhibit 10: Selected North and West Asian Markets (Net USD mil)



4.0 Energy Annual Prices

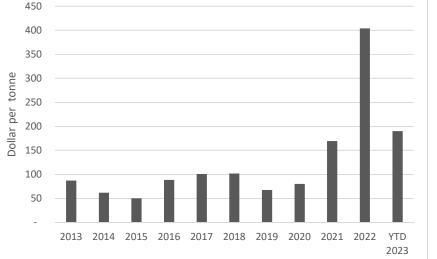
Energy Prices Weighed by Global Macro Uncertainties

Average Annual Brent Oil Prices

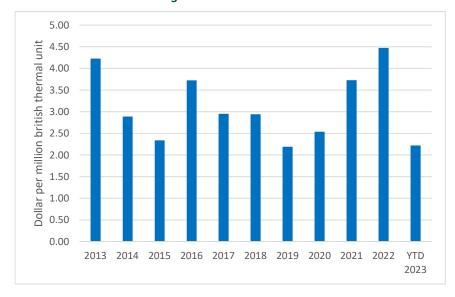


Average Annual Coal Prices

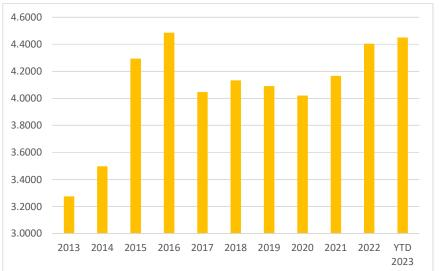
400 350 300 250 200



Average Annual Natural Gas Prices



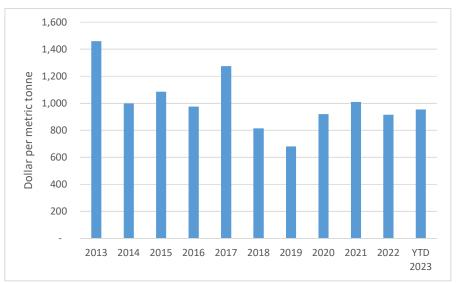




4.1 Petrochemical Annual Prices

Modest price increase on China's reopening demand



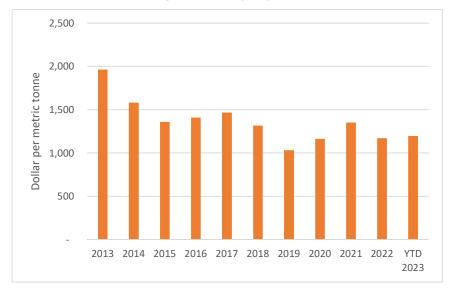




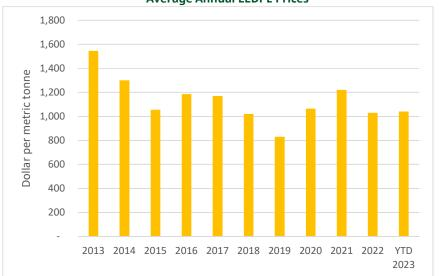
2023

Average Annual HDPE Prices

Average Annual Polyethylene Prices



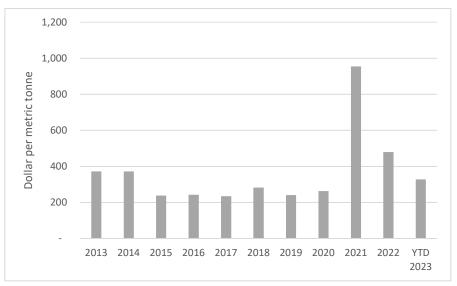
Average Annual LLDPE Prices



4.2 Fertiliser Annual Prices

Ammonia & Urea Prices Returned to Pre-Covid Price Range



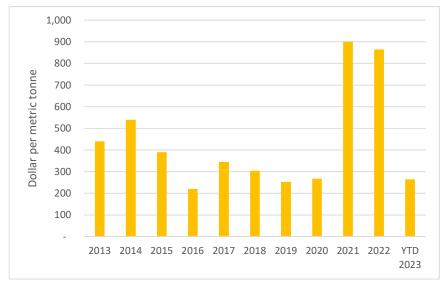


Average Annual Methanol Prices

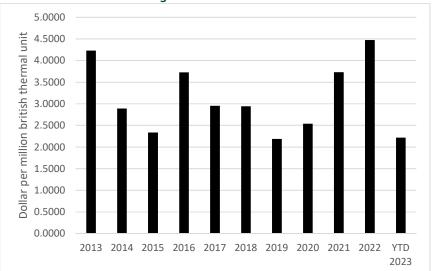


Source: Bloomberg

Average Annual Ammonia Prices



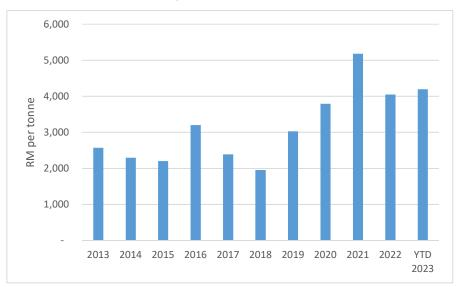
Average Annual Natural Gas Prices



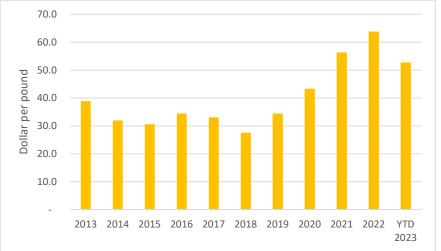
4.3 Agricultural Annual Prices

Prices to Trade Rangebound

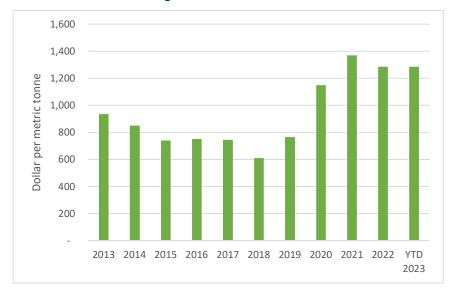
Average Annual Palm Oil Prices



Average Annual Soy Bean Oil Price



Average Annual Sunflower Oil Prices



Palm Oil Soy Oil Spread



DISCLAIMER

This document is prepared for general circulation and for information purposes only and under no circumstances should it be considered or intended as an offer to sell or a solicitation of an offer to buy the securities referred to herein. Investors should note that values of such securities, if any, may fluctuate and that each security's price or value may rise or fall. Opinions or recommendations contained herein are in form of technical ratings and fundamental ratings. Fundamental ratings include various financial data from the income statement, balance sheet, and cash flow statement items such as sales, profit, all important ratios, cash flows, working capital, cash conversion cycle and etc. over the past quarters and years. Technical ratings may differ from fundamental ratings as technical valuations apply different methodologies and are purely based on price and volume-related information extracted from the relevant jurisdiction's stock exchange in the equity analysis. Accordingly, investors' returns may be less than the original sum invested. Past performance is not indicative of future performance. This document is not intended to provide personal investment advice and does not take into account the specific investment objectives, the financial situation and the particular needs of persons who may receive or read this document. Investors should therefore seek financial, legal and other advice regarding the appropriateness of investing in any securities or the investment strategies discussed or recommended in this document. The information contained herein has been obtained from sources believed to be reliable but such sources have not been independently verified by Astute Fund Management Berhad ("AFMB") (formerly known as Apex Investment Services Berhad) and consequently no representation is made as to the accuracy or completeness of this document by AFMB and it should not be relied upon as such. Accordingly, AFMB and its officers, directors, associates, connected parties and/or employees (collectively, "Representatives") shall not be liable for any direct, indirect or consequential losses or damages that may arise from the use or reliance of this document. Any information, opinions or recommendations contained herein are subject to change at any time, without prior notice. This document may contain forward-looking statements which are often but not always identified by the use of words such as " anticipate", "believe", "estimate", intend", "plan", " expect", "forecast", "predict" and "project" and statements that an event or result "may", "will", "can", "should", "could " or "might" occur or be achieved and other similar expressions. Such forward-looking statements are based on assumptions made and information currently available to us and are subject to certain risks and uncertainties that could cause the actual results to differ materially from those expressed in any forward-looking statements. Readers are cautioned not to place undue relevance on these forward looking statements. AFMB expressly disclaims any obligation to update or revise any such forward-looking statements to reflect new information, events or circumstances after the date of this publication or to reflect the occurrence of unanticipated events. AFMB and its officers, directors and employees, including persons involved in the preparation or issuance of this document, may, to the extent permitted by law, from time to time participate or invest in financing transactions with the issuer(s) of the securities mentioned in this document, perform services for or solicit business from such issuers, and/or have a position or holding, or other material interest or effect transactions, in such securities or options thereon, or other investments related thereto. In addition, it may make markets in the securities mentioned in the material presented in this document. One or more directors, officers and/or employees of AFMB may be a director of the issuers of the securities mentioned in this document to the extent permitted by law. This document is prepared for the use of AFMB clients, consultants or Representatives and may not be reproduced, altered in any way, transmitted to, copied or distributed to any other party in whole or in part in any form or manner without the prior express written consent of AFMB. AFMB and its Representatives accepts no liability whatsoever for the actions of third parties in this respect. This document is not directed to or intended for distribution to or use by any person or entity who is a citizen or resident of or located in any locality, state, country or other jurisdiction where such distribution, publication, availability or use would be contrary to law or regulation. This document is for distribution only under such circumstances as may be permitted by applicable law. The securities described herein may not be eligible for sale in all jurisdictions or to certain categories of investors. Without prejudice to the foregoing, the reader is to note that additional disclaimers, warnings or qualifications may apply based on geographical location of the person or entity receiving this document.

This document has not been reviewed by the Securities Commission Malaysia ("SC"), Federation of Investment Managers Malaysia ("FIMM") and Employees Provident Fund ("EPF"). The SC, FIMM and EPF are not liable for this document and are not in any way associated with this document. The SC, FIMM and EPF are not responsible for the contents herein and do not make any representation on the accuracy or completeness of this document, either in whole or in part.

Data, charts and news sources are derived from Bloomberg, Portfolio Managers' Views are from Astute Fund Management Berhad.